



ATV BLADE HARDWARE For BOMBARDIER ATVs

Owner's Manual

MODEL NUMBER: 15-7561

CUSTOMER MUST RECEIVE A COPY OF THIS OWNERS MANUAL AT TIME OF SALE THANK YOU FOR YOUR PURCHASE OF OUR



SNOW PLOW

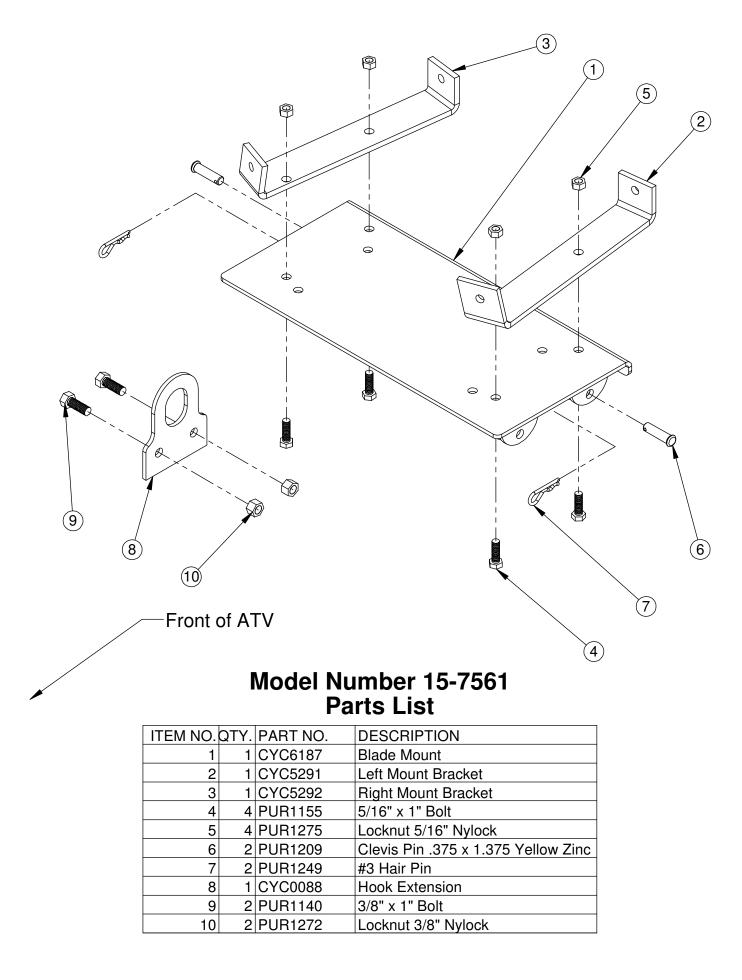
ENCLOSED IN THIS KIT IS THE

ATTACHING HARDWARE KIT

TO HAVE A COMPLETE PLOW ASSEMBLY, YOU <u>MUST</u> HAVE AT LEAST <u>FOUR</u> BOXES:

- 1. MODEL SPECIFIC ATTACHING HARDWARE KIT: TO ATTACH THE UNIVERSAL PUSH TUBE TO ATV.
- 2. UNIVERSAL PUSH TUBE
- 3. BLADE OF YOUR CHOICE (COLOR, STYLE, & SIZE)
- 4. YOUR CHOICE OF BLADE LIFT METHODS,
 - a. UNIVERSAL MANUAL LIFT
 - **b.** ELECTRIC BLADE LIFT
 - c. USE YOUR WINCH TO RAISE AND LOWER YOUR BLADE.

FOR SERVICE OR TECHNICAL SUPPORT CALL 1-800-841-2222



WARNING

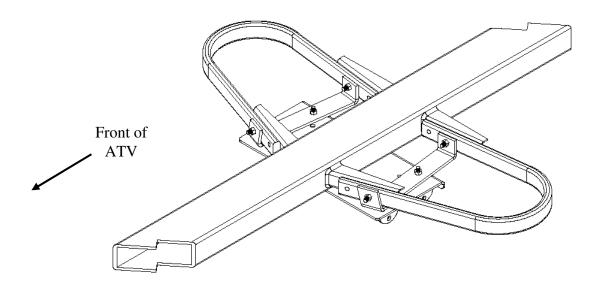
- > Due to reduced ground clearance remove plow Mount Brackets before trail riding.
- > Do not exceed 5 MPH with the blade or its brackets installed
- Periodically check for wear and tightness of all bolts, nuts and fasteners. Replace or tighten as necessary

All directions referring to the right and the left are when the operator is sitting on the ATV.

Model Number 15-7561 Attaching Bracket Installation Instructions

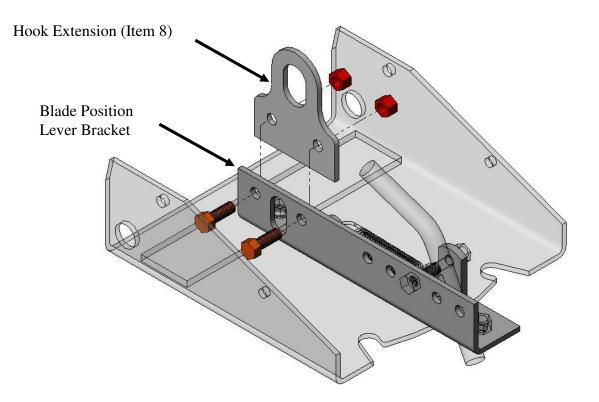
Blade Mount Installation

- 1. Remove the nuts from the four outer bolts on the foot pad braces.
- 2. Install the left and right mount brackets (Items 2 and 3) using the existing hardware. Do not fully tighten.
- 3. Attach the blade mount (Item 1) using the included hardware, to the left and right mount brackets according to the parts list on page 2.
- 4. Tighten all attaching hardware.



Hook Extension Installation

1. Using the supplied hardware, attach the hook extension (Item 8) to the end of the blade position lever bracket on your push tube as shown.



Plow Set-up

1. Use the rear tabs on the blade mount for manual lift applications. All others, use the forward most tabs to mount the push tube.



One Year Limited Warranty

For the period of one (1) year from the purchase date, Cycle Country (a Kolpin Powersports Brand) will replace for the original purchaser, free of charge, any part or parts found upon examination by Cycle Country to be defective in material, workmanship, or both.

All transportation costs incurred submitting product to Cycle Country for warranty consideration must be borne by the purchaser. If Cycle Country determines that the product must be returned to the factory for credit, please call 1-800-841-2222 for a Return Merchandise Authorization (RMA) number and shipping instructions.

This warranty does not apply to parts that have been damaged by accident, alteration, abuse, improper maintenance, normal wear, or other causes beyond the manufacturer's control. In order to protect you and your ATV, certain parts of the plow system and/or hardware are designed to fail when the equipment is over-stressed.

Peripheral products such as engines, electric motors, and actuators may carry an original manufacturer's warranty. Please call Cycle Country for more information.

CYCLE COUNTRY (A KOLPIN POWERSPORTS BRAND) 205 N DEPOT ST PO BOX 107 FOX LAKE, WI 53933 TOLL FREE: 800-841-2222 FAX: 712-262-0248 EMAIL: CCAC@CYCLECOUNTRY.COM WEBSITE: WWW.CYCLECOUNTRY.COM